

Building Standards

Annual Verification Performance Report 2023 to 2024

Contents

1. Introduction to the verifier	3
2. Building Standards Verification Service Information	5
3. Strategic Objectives	7
4. Key Performance Outcomes and Targets	
5. Performance Data	
6. Service Improvement and Partnership Working	
7. Building Standards - Additional Data	

Version.	Date.	Comments.
1.0.1.	25/07/2023.	2023/24 Q1 Annual Performance Report.
1.0.2.	27/10/2023.	2022/23 Q2 Annual Performance Report.
1.0.3.	24/01/2024	2022/23 Q3 Annual Performance Report.
1.0.4.	23/04/2024	2022/23 Q4 Annual Performance Report.

1. Introduction to the verifier

Standard Statement

The verification performance report is a strategic planning and management tool that provides information about the local authority building standards service, communicates the vision and strategy, and sets out performance against strategic goals and targets.

Building standards verifiers in Scotland are required to utilise the performance report to manage, monitor, review and develop strategies for their business, and should focus on the performance framework's core perspectives and cross-cutting themes.

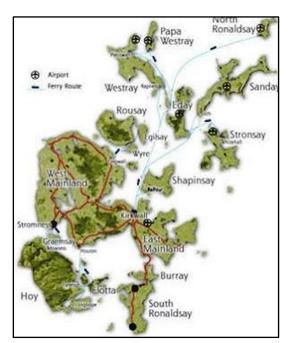
Orkney

Lying off the north-east coast of Scotland, between John O'Groats and the Shetland Isles, Orkney is an archipelago of over 70 islands and skerries, 17 off which are inhabited. With a coastline totalling 570 miles, the islands cover an area of 376 square miles, more than half of which is taken up by the Mainland, the group's largest island.

Orkney can be divided into three distinct regions – the North Isles, the South Isles, and the Mainland. Although Burray and South Ronaldsay are 'islands' they are connected to the Orkney mainland via causeways called the Churchill Barriers.

With a population of just over 22,000 - the majority of people live on the Mainland, with the greatest population concentrations around the main towns of Kirkwall and Stromness. Kirkwall, the capital, is the administrative centre of Orkney with a population of 9,293.

Orkney map.



Environment

The islands of Orkney are mainly low lying with a landscape of green fields, heather moorland heath and lochs. The underlying sandstone rock breaks-down easily to

form good fertile soils and much of the landscape is farmed. The exception is the island of Hoy which is famous for dramatic hills and valleys and spectacular cliffs.

Employment

Farming and fishing continue in the top employment sectors of the islands, with beef farming being the mainstay of the agricultural community, Orkney is renowned for its quality beef production. The white and crab fishing fleets are well established, and Orkney has the largest crab processing plant in the UK. The oil industry provides important employment opportunity with the Flotta Oil Terminal remaining active 45 years after becoming fully operational in 1976. Tourism and food processing have become increasingly important and Orkney has become one of the busiest ports in Scotland for visiting cruise ships and liners. Orkney has fast become a key player in the renewable energy sector with wind, wave, and tidal developments all prevalent on the islands. The construction industry remains buoyant and continues to be a major source of employment. Orkney Islands Council is the largest employer with a workforce of approximately 2,000 staff.

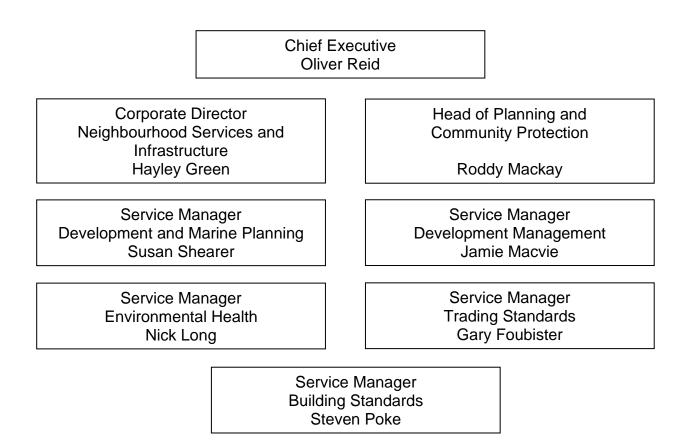
Responsibilities

In addition to the main verification services, Building Standards also provide or assist with the following:

- Licensing provide expert technical advice, inspection services and certification relating to applications made under the Licensing (Scotland) Act 2005 and the Civic Government (Scotland) Act 1982.
- Home Improvement Grant provide assessment and inspection services in conjunction with Orkney Health and Care for Disabled Adaptation Housing Grants made under the Housing (Scotland) Act 2006 and the Council's Scheme of Assistance.
- Small Repairs Grant Scheme administer and provide an inspection service for the Council's Small Repairs Grant Scheme in conjunction with Orkney Care and Repair.
- Property Enquiry Certificates accommodate requests for Property Enquiry Certificates.
- Information requests from internal and external bodies e.g. Council's Corporate Services, Local Authority Building Standards Scotland, Scottish Government Building Standards Division (BSD), Freedom of Information requests.
- Collection of housing statistics for onward transmission to the Scottish Government, i.e. NB1-2 and Stock4. (NB1 – National House Building Statistics – Private Sector, NB2 – National House Building Statistics – Local Authority, Stock 4 – Changes to Housing Stock).

Organisational Chart

The following chart identifies the council's organisational structure from the Chief Executive to the Service Manager Building Standards:



2. Building Standards Verification Service Information

Building Standards

The Building Standards service is located at The Council Offices, School Place, Kirkwall, KW15 1NY, and our verification responsibilities include:

Provision of the Verification service for the determination of Building Warrant applications and Completion Certificate submissions to ensure that buildings are constructed or adapted to:

- Secure the health, safety, welfare, and convenience of persons in or about buildings and of others who may be affected by buildings or matters connected with buildings.
- Further the conservation of fuel and power.
- Further the achievement of sustainable development.
- Enforcement activity empowered by the Building (Scotland) Act 2003.
- Maintenance of the Building Standards Register.

Public Interest Statement

The purpose of the building standards system is to protect the public interest. The system sets out the essential standards that are required to be met when building work or conversion of a building takes place in order to meet building regulations.


The building standards system checks that proposed building work or conversion of a building meets standards; inspections are limited to a minimal necessary to ensure

that legislation is not avoided. The control of work on site is not down to the system but is a matter for contracts and arrangements in place between a builder and client.

Verifiers, appointed by Scottish Ministers are responsible for the independent checking of applications for Building Warrants (BWs) to construct or demolish buildings, to provide services, fittings, or equipment in buildings, or for conversions.

Organisational Chart

The following chart identifies the organisational structure for the Building Standards team.



Staffing Position at 31 December 2024

The Building Standards service has recently experienced a number of staff changes which is reflected in the organisational chart shown above.

	Tier 1.	Tier 2.	Tier 3.	Tier 4.
Head of Building Standards Verification Service.			1.	

Note: Tier 1 = Chief Executive; Tier 2 = Directors; Tier 3 = Heads of Service; Tier 4 = Managers.

		Building Standards Verification Service.	Other.
Managara	No. posts.	1.	
Managers.	Vacant.		

Senior surveyor.	No. posts.	1.	
	Vacant.		
	No. posts.	1.	
Surveyor.	Vacant.		
Incoactor	No. posts.	2.	
Inspector.	Vacant.		
Assistant	No. posts.	1.	
technician.	Vacant.		
Office support/	No. posts.		1.
clerical.	Vacant.		
TOTAL.		6.	1.

Note: Managers are those staff responsible for the operational management of a team/division. They are not necessarily line managers.

Staff age profile.	Number.
Under 30.	0.
30-39.	0.
40-49.	4.
50 and over.	3.

3. Strategic Objectives

The Council Plan 2023-2028

Orkney Islands Council shares its mission and values with The Orkney Partnership and the Council Plan supports the strategic priorities of the Community Plan.

Our shared mission is: Working together for Orkney.

Our pledges are as follows:



The Council's strategic priorities for 2023-2028, developed together with the Orkney community, are:



The Council Plan 2023-2028

Core principles:

- Protecting our environment and combating climate change.
- Equality, fairness and inclusion, particularly for vulnerable and remote communities like the ferry-linked isles.
- Sustainable and accessible services for all.
- Community wellbeing and mental health.
- Community wealth building for future generations.

Departmental issues to be addressed in the coming year

The purpose of Neighbourhood Services and Infrastructure is to support the Council's mission statement of "Working together for Orkney".

Neighbourhood Services and Infrastructure is a public facing directorate whose activities underpin all aspects of day to day life in Orkney. It provides front line services including marine and terrestrial planning, building standards, environmental health, trading standards, domestic and commercial waste collection and disposal and recycling, Our planned, cyclical, reactive and emergency resilience service within the Roads team, the provision and management of the Council fleet, A quarrying service for aggregates and Tarmacadam production, Internal ferry and towage services, public transport provision which covers buses and our air transportation services. We are the delivery agents for the council's capital programme covering a vast array of new build, alteration, and maintenance projects. We implement national legislative requirements and ensure all our services discharge their duties in a safe, compliant, and resilient way, seeking to protect our customers and service users at all times, within the financial and political constraints the council set.

Neighbourhood Services and Infrastructure are currently allocated to three Heads of Service portfolios with Planning, Development and Regulatory Services underpinning the Building Standards Service.

Planning and Community Protection – Includes development management, development and marine planning, building standards, environmental health, and trading standards. Also, EU Liaison and LEADER, economic development, Business Gateway and regeneration projects and project funding activities and BREXIT/Shared Prosperity Fund arrangements. The team is also leading on arrangements for new Crown Estates licencing governance and management.

The Neighbourhood Services and Infrastructure Action Plan target outcomes relative to the Planning, Development and Regulatory Service includes:

- To ensure delivery of Council strategic priorities in the context of realistic and efficient allocation of personnel and material resources.
- To complete a Development and Infrastructure wide customer survey and provide feedback.
- Ensure up-to-date Local Development Plan and relevant suite of Supplementary Guidance following new Planning Actions.
- To deliver successful Regional Marine Partnership and Crown Estates Pilot.

- To ensure the best projects and programmes are developed, sufficiently funded and implemented in order to ensure both energy efficiency and lower carbon emissions across the council estate.
- Pursue and deliver major projects that align to the Council Plan through Service and Council decisions e.g. Campus, Hydrogen, community wind, Islands Deal.
- Ensure viable land supply for development, including addressing constraints to housing in Kirkwall.
- Pursue the delivery of 21st century digital and Broadband capability including wireless connectivity.

Service Key Strategic Objectives

The Assistant Technician (Building Standards) post was established in February 2019 as a temporary post lasting for a maximum 2 years to assist the Building Standards team with the administration of applications received via the eBuilding Standards Portal. The service worked to establish the post as full-time permanent by demonstrating that the position is essential in meeting the targets set as a condition of Verifier Appointment and reappointment from 30 April 2023.

Continued development of electronic systems to ensure the effective delivery of eBuilding Standards for our customers, with ongoing maintenance and expansion of our electronic processes to ensure the effective management of the eBuilding Standards programme.

Having successfully been reappointed as Building Standards Verifier for our geographical area for a further six-year period, commencing 1 May 2023, reappointment will continue to follow the operational and performance framework that was effective from 1 April 2017. To ensure these challenging performance targets are achieved we will promote a positive approach to collection, review and reporting statistical information. In the event any benchmark has not been achieved we will investigate and introduce remedial measures wherever possible to ensure we deliver the level of service expected by our customers and as a condition of our verification appointment.

4. Key Performance Outcomes and Targets

The national verification performance framework is based on three core perspectives:

- Professional Expertise and Technical Processes.
- Quality Customer Experience.
- Operational and Financial Efficiency.

There are also three cross-cutting themes, comprising:

- Public Interest.
- Continuous Improvement.
- Partnership Working.

Summary of Key Performance Outcomes (KPOs).

Profession	Professional Expertise and Technical Processes.			
KPO1.	Minimise time taken to issue a first report or issue a Building Warrant or amendment to Building Warrant.			
KPO2.	Increase quality of compliance assessment during the construction processes.			
Quality Cu	stomer Experience.			
KPO3.	Commit to the building standards customer charter.			
KPO4.	Understand and respond to the customer experience.			
Operational and Financial Efficiency.				
KPO5.	Maintain financial governance.			
KPO6.	Commit to eBuilding Standards.			
KPO7.	Commit to objectives outlined in the annual performance report.			

Summary of Key Performance Targets.

KPO1 Tar	KPO1 Targets.			
1.1.	95% of first reports (for Building Warrants and amendments) issued within 20 days – all first reports (including BWs and amendments issued without a first report).			
1.2.	90% of Building Warrants and amendments issued within 10 days from receipt of all satisfactory information – all Building Warrants and amendments (not including BWs and amendments issued without a first report).			

KOP2 Ta	KOP2 Targets.			
	Targets to be developed as part of future review of KPO2.			
KPO3 Ta	KPO3 Targets.			
3.1.	National customer charter is published prominently on the website and incorporates version control detailing reviews (reviewed at least quarterly).			
3.2.	95% of BSD requests for information on a BSD 'Verifier Performance Reporting Service for Customers' case responded to by verifier within 5 days.			
KPO4 Targets.				
4.1.	Minimum overall average satisfaction rating of 7.5 out of 10.			
KPO5 Targets.				

5.1.	Building standards verification fee income to cover indicative verification service costs (staff costs plus 30%).				
KPO6 Tar	gets.				
6.1.	Details of eBuilding Standards to be published prominently on the verifier's website.				
6.2.	75% of each key Building Warrant related process being done electronically.				
	Plan checking.				
	Building Warrant or amendments (and plans) being issued.				
	Verification during construction.				
	Completion Certificates being accepted.				

KPO7 Targets.			
7.1.	Annual performance report published prominently on website with version control (reviewed at least quarterly).		
7.2.	Annual performance report to include performance data in line with KPOs and associated targets (annually covering previous year e.g. April 2021 – March 2022).		

5. Performance Data

5.1. Summary of performance against Key Performance Outcomes and Targets

KPO Targets.	1.1.	1.2.	3.1.	3.2.	4.1.
	95% of first reports (for Building Warrants and amendments) issued within 20 days - all first reports (including BWs and	90% of Building Warrants and amendments issued within 10 days from receipt of all satisfactory information – all Building	National customer charter is published prominently on the website and incorporates version control	95% of BSD requests for information on a BSD 'Verifier Performance Reporting Service for Customers' case	Minimum overall average satisfaction rating of 7.5 out of 10.

	amendments issued without a first report).	Warrants and amendments.	detailing reviews (reviewed at least quarterly).	responded to by verifier within 5 days.	
Performance 2022-23.	92.75%	75.53%	Published prominently with review.	No cases referred to BSD 'Reporting Service'.	7.6
Performance 2023-24 Q1.	98.85%.	89.47%.	Published prominently with review.	No cases referred to BSD 'Reporting Service'.	9.3
Performance 2023-24 Q2.	97.30%.	97.06%.	Published prominently with review.	No cases referred to BSD 'Reporting Service'.	9.3
Performance 2023-24 Q3.	98.36%.	88.68%.	Published prominently with review.	No cases referred to BSD 'Reporting Service'.	9.3
Performance 2023-24 Q4.	97.14%.	97.67%.	Published prominently with review.	No cases referred to BSD 'Reporting Service'.	9.3

KPO Targets.	5.1.	6.1.	6.2.	7.1.	7.2.
	Building standards verification fee income to cover indicative verification service costs (staff costs plus 30%.	Details of eBuilding Standards are published prominently on the verifier's website.	75% of each key Building Warrant related processes being done electronically (Plan checking; BWs and amendments (and plans) issue; Verification during construction; CC acceptance).	Annual performance report published prominently on website with version control (reviewed at least quarterly).	Annual performance report to include performance data in line with KPOs and associated targets (annually covering previous year e.g. April 2021 – March 2022).
Performance 2022-23.	91.07%	Published prominently.	4 of 4 done.	Published prominently (with review).	Includes all performance data.
Performance 2023-24 Q1.	96.82%.	Published prominently.	4 of 4 done.	Published prominently (with review).	Includes all performance data.
Performance 2023-24 Q2.	65.95%.	Published prominently.	4 of 4 done.	Published prominently (with review).	Includes all performance data.
Performance 2023-24 Q3.	66.11%.	Published prominently.	4 of 4 done.	Published prominently (with review).	Includes all performance data.
Performance 2023-24 Q4.	103.12%.	Published prominently.	4 of 4 done.	Published prominently (with review).	Includes all performance data.

5.2 Summary of Key Performance Outcomes

	KPO1.					
	Number of BWs and amendments issued (all).	Average number of days from receipt of a valid application to granting a BW or amendment.	% of first reports issued within 15 days.	% of first reports issued in more than 15 days and within 20 days.	% of first reports issued in more than 20 days and within 35 days.	
2022-23.						
Domestic.	217.	72.06.	6.84%.	86.32%	6.84%	
Non- Domestic.	46.	62.05.	6.78%.	83.05%	10.17%	
Total.	263.	70.31.	6.83%.	85.67%.	7.51%.	
2023-24 Q1.						
Domestic.	70.	74.31.	14.52%.	87.87%	1.61%	
Non- Domestic.	18.	87.83.	4.00%.	96.00%	0.00%	
Total.	88.	77.08	11.49%.	87.36%.	1.15%.	
2023-24 Q2.						
Domestic.	57.	60.16.	30.91%.	65.45%	3.64%	
Non- Domestic.	24.	64.42.	52.63%.	47.37%	0.00%	
Total.	81.	61.42	36.49%.	60.81%.	2.70%.	
2023-24 Q3.						
Domestic.	50.	62.92.	23.91%.	76.09%.	0.00%.	
Non- Domestic.	13.	85.62.	26.67%.	66.67%.	0.00%.	
Total.	63.	67.60.	24.59%.	73.77%.	0.00%.	
2023-24 Q4.						
Domestic.	36.	65.42.	20.00%.	76.36%.	3.64%.	
Non- Domestic.	17.	94.18.	20.00%.	80.00%.	0.00%.	
Total.	53.	74.64.	20.00%.	77.14%.	2.86%.	

	% of first reports issued in more than 35 days.	% of BWs and amendments issued within 6 days from receipt of all satisfactory information.	% of BWs and amendments issued in more than 6 and within 10 days from receipt of all satisfactory information.	% of BWs and amendments issued in more than 10 and within 15 days from receipt of all satisfactory information.	% of BWs and amendments issued in more than 15 days from receipt of all satisfactory information.
2022-23.		T	1		
Domestic.	0.00%.	44.39%.	31.55%.	10.16%.	12.3%.
Non- Domestic.	0.00%.	50.00%.	15.91%.	13.64%.	11.36%.
Total.	0.00%.	45.45%.	28.57%.	10.82%.	12.12%.
2023-24 Q ⁻	1.				
Domestic.	0.00%.	50.85%.	40.68%.	8.47%.	0.00%.
Non- Domestic.	0.00%.	41.18%.	41.18%.	11.76%.	0.00%.
Total.	0.00%.	48.68%.	40.79%.	9.21%.	0.00%.
2023-24 Q2	2.				
Domestic.	0.00%.	74.47%.	21.28%.	2.13%.	0.00%.
Non- Domestic.	0.00%.	80.95%.	19.05%.	0.00%.	0.00%.
Total.	0.00%.	76.47%.	20.59%.	1.47%.	0.00%.
2023-24 Q	3.				
Domestic.	0.00%.	48.28%.	48.28%.	3.45%.	0.00%.
Non- Domestic.	0.00%.	64.29%.	35.71%.	0.00%.	0.00%.
Total.	0.00%.	53.49%.	44.19%.	2.33%.	0.00%.
2023-24 Q4	4.				
Domestic.	0.00%.	62.79%.	25.58%.	11.63%.	0.00%.
Non- Domestic.	6.67%.	50.00%.	40.00%.	10.00%.	0.00%.
Total.	1.64%.	60.38%.	28.30%.	11.32%.	0.00%.

Summary of KPOs.	KPO2.	KPO2.	KPO3.	KPO4.	KPO5.
2022-23.	Number of Construction Compliance and Notification Plans (CCNPs) for "accepted" Completion Certificates.	% of CCNPs fully achieved for "accepted" Completion Certificates.	National customer charter is published prominently on the website with version control (reviewed at least quarterly).	Overall customer satisfaction rating out of 10.	Verification fee income.
2022-23.					
Domestic.	189.	96.37%.	Published	9.3.	£258,174.
Non- Domestic.	35.	98.07%.	prominently (with review).		
Total.	224.	96.55%.	Teview).		
2023-24 Q1.					
Domestic.	69.	88.41%.	Published	9.2.	£65,694.
Non- Domestic.	8.	100%.	prominently (with review).		
Total.	77.	89.61%.			
2023-24 Q2.					
Domestic.	44.	90.91%.	Published	9.3.	£53,378.
Non- Domestic.	7.	100%.	prominently (with		
Total.	51.	92.16%.	review).		
2023-24 Q4.					
Domestic.	29.	93.10%.	Published	9.3.	£88,656.
Non- Domestic.	7.	85.71%.	prominently (with		
Total.	36.	91.67%.	review).		
Domestic.	44.	93.18%.			
Non- Domestic.	7.	100%.			
Total.	51.	94.12%.			

	KPO5.	KPO5.	KPO6.	KPO7.	KPO7.
	Verification (staff) costs.	% fee income against verification (staff) costs.	Details of eBuilding Standards are published prominently on the verifier's website.	Annual performance report published prominently on website with version control (reviewed at least quarterly).	Annual performance report includes performance data and requirements under KPO3, 4, 5 and 6.
2022-23.	£283,293.	91.08%.	Published prominently.	Published prominently (with review).	Includes all performance data.
2023-24 Q1.	£67,849.	96.82%.	Published prominently.	Published prominently (with review).	Includes all performance data.
2023-24 Q2.	£80,942.	65.95%.	Published prominently.	Published prominently (with review).	Includes all performance data.
2023-24 Q3.	£94,292.	66.11%.	Published prominently.	Published prominently (with review).	Includes all performance data.
2023-24 Q4.	£85,977.	103.12%.	Published prominently.	Published prominently (with review).	Includes all performance data.

5.3. Professional Expertise and Technical Processes

Protocols for dealing with work

A number of risk management protocols have been developed for key processes and are continually under review.

Performance management systems

Performance management systems (Development and Infrastructure Service Action Plan, Annual Verification Performance Report, "How Good is our Council" selfevaluation assessment) will be adapted to reflect service priorities and objectives.

Training and development/CPD

Staff are encouraged and supported in development and training through the annual Employee Review and Development process. We will work with the Scottish Building Standards Division (BSD), Local Authority Building Standards in Scotland (LABSS), Highlands and Islands Consortium (H and IC) and Glasgow Caledonian University to identify and participate in training relevant to service delivery. Continued participation with our local CPD group, and with the Chartered Association of Building Engineers. Support and participate in the councils Corporate Learning and Development Policy with particular emphasis on the iLearn modules.

Benchmarking/shared services

Continued benchmarking and sharing of good practice through our membership of LABSS and the Highlands and Islands Consortium. Promote partnership working with the relevant person during reasonable inquiry and Completion Certificate process.

Succession planning

In 2010 a review was carried out of the Council's workforce management arrangements which highlighted a number of weaknesses. As a result, the Council approved a framework of policies including a Learning and Development Policy; a competency framework; and a revised Performance Review and Development Scheme. We will continue to apply these policies during the coming year. In addition, the Neighbourhood Services and Infrastructure service developed a Workforce Plan in autumn 2016 identifying any future staffing requirements and the impact predicted budget cuts may have on delivery of services.

5.4. Quality Customer Experience

Customer communication strategies

Customer communication is primarily by letter or email; regular information updates are emailed to our agents group and posted on our website. Documents can be made available on request in accessible formats for those with sensory impairment or who have a first language other than English. Loop induction systems are available at the One Stop Shop and throughout the Council's premises. The introduction of Office 365 has offered Skype for Business and Teams platforms which allow individual workstation video link.

Customer Charter

Our BS Customer Charter, which incorporates a national and local customer charter, is reviewed annually, with quarterly updates to promote KPO and eBuildingStandards progress. The charter is available to view at our offices and published prominently on the council website.

Customer feedback (national/local)/analysing and changes to systems

Maintain the local Customer Satisfaction Questionnaire process to bring customer driven improvements to service delivery. Previous upgrades include continuation of service during lunchtime; information updates posted regularly on our website, arrange new regulation training events, dedicated phone line for each member of staff, deliver a formal procedure for electronic communication, establish a local procedure for the number of documents presented with the initial warrant application, provide clear guidance to ensure a consistent approach when calculating the estimated cost of works and associated warrant fee. We will participate in the national questionnaire and encourage our stakeholders to do the same, making all the information readily available on our BS website.

Accessibility of service

Accessibility of our service is described in the BS Customer Charter. We will expand on recent accessibility improvements and consult our customers on how best to enhance service accessibility for their convenience. Recent improvements include the provision of a direct dial facility for each member of the team and a continuation of the service at the Council's One Stop Shop between 09:00 - 17:00.

Pre-application advice

Pre-application advice is freely available, and we provide an open-door approach to public consultation at the Council Offices during normal office hours Monday – Friday 10:00 - 12:00 and 14:00 – 16:00. Although appointments are usually preferred.

Customer agreements

A customer agreement policy is adopted for complex Building Warrant applications or those with an estimated cost of works in excess of £2 million.

Customer dissatisfaction (procedural or technical)

For technical or procedural matters relating to the verification service we would guide customers in the direction of the LABSS - Dispute Resolution Process. Where that process could not satisfy customer concerns forward to the Scottish Government Performance Reporting Service for Customers. Alternatively, the Council's formal complaints procedure would be followed.

Recognised external customer service accreditations

Our service presently holds no recognised external accreditations. Our council have been successful in gaining accreditation via 'Investors in People (Standard)' a service level. This is an ongoing process led by the Executive Director Development and Infrastructure.

5.5. Operational and Financial Efficiency

Team structures

Our small team structure is indicated earlier in this document, area splits have been maintained for the purpose of reasonable inquiry and in particular the completion of Construction Compliance and Notification Plans. Each member of staff possess specialism's, and due to our close knit and open office working environment these are shared daily with colleagues. Other specialist functions such as engineering assessment is outsourced to our council's engineering team and e.g. Fire Engineering checks by qualified staff from other local authority verifiers.

Time recording system

Our time recording system was developed to assist in providing accurate reporting for costs associated with expenditure on the verification service. The system is simple, can be easily modified, and has proved a useful tool for various reporting purposes.

Financial monitoring/governance

Financial monitoring is robust and undertaken monthly by the Building Standards Service Manager on receipt of statements from the Finance Department. The monthly statements clearly identify income and spend patterns and sums can be transferred between cost centres to suit service activity or pressures. Real-time monitoring of budgets is facilitated by accessing the online Integra finance system.

IT systems

Our most effective IT system is the Uniform building standards database used to record all matters concerning Building Warrant and Completion Certificate activity. The system was introduced for all applications received from August 2006, and historic data was captured from January 2000. To support the database, we were successful in our funding bid for the Public Access Register which was connected in August 2011 and allows the public remote monitoring of application progress. The integrated document management system offers efficiencies relating to the accessibility and retention of records. Recent IT upgrades include a move to Office 365 incorporating Outlook which provides Out of Office alerts to those not directly connected to our council's servers. Video link equipment has been provided in two service meeting rooms to aid video conferencing opportunities.

Digital services

Since the introduction of eBuilding Standards in August 2016 we have experienced a significant increase in electronic submissions with approximately 80% of Building Warrant applications currently received via the portal. To administer electronic applications, we have invested heavily in additional software/hardware including dual 28-inch monitors for our assessment team and tablets for inspectors to support site inspection.

Finance systems

The main finance system used by the council is Integra supported by Capita for electronic and online payment services. Building Standards have recently introduced an online payment facility for BS services.

Internal communication strategies

Internal communication strategies include the staff portal, electronic newsletters, electronic bulletins, and conveyance of information from Corporate Management Team – Planning, Development and Regulatory Services (P&RS) Management

Team - Building Standards Team meetings. The Chair and Vice-chair Development and Infrastructure Committee are invited to attend P&RS management meetings and cascade service information back to interested elected members.

6. Service Improvements and Partnership Working

Number.	Continuous improvement action.	Status.
1.	Received positive feedback from Building Standards Division confirming our position as a strong performing verifier following mid-term review of our verification service held on 16 February 2021.	Complete.
2.	Tightened up on our time recording procedure to ensure accurate recording of time against verification and calculation of verification staff costs.	Complete.
3.	Completed the biennial review of our fee guidance document which delivers a consistent approach for applicants in calculating the Estimated Cost of Works for building warrant submissions, while maximising our fee income.	Complete.
4.	Where inspectors were previously paid for use of their private vehicle to undertake work travel between sites, we secured the use of two electric vehicles to support reasonable inquiry, that in turn endorsed the councils carbon management programme in reducing the services carbon footprint.	Complete.
5.	To provide continuity in delivery of our generic building standards electronic systems (eBuildingStandards, Uniform, Idox EDRMS) an external contractor has been appointed to support the IT service in maintaining these essential systems.	Complete.
6.	The Council have implemented a new, Integra electronic Purchase-to-pay process that covers the activities of Requesting, Purchasing, Receiving and Paying for Goods and Services. That replaces the previous order book system.	Complete.
7.	The Council's new performance management system Pentana Risk was launched to support staff reporting on council plans, performance indicators and risks.	Complete.
8.	A review of the Development and Infrastructure Risk Register was completed to reflect current risk and how that risk can be mitigated.	Complete.

In the previous 12 months (2022-2023) we:

9.	A review of the Council Complaints Handling Procedure was undertaken to ensure our customers have all the necessary information available should they feel the need to make a complaint about the services provided by the council.	Complete.
10.	Implemented the Capita 360 payment engine for electronic payments made through the eDevelopment portal to introduce Secure Customer Authentication.	Complete.
11.	The introduction of MS Teams has enabled more regular staff attendance and participation in meetings/events of national relevance without the need to travel off-island.	Complete.
12.	Reappointed as the building standards verifier for the local authority area from May 2023 until end of April 2029.	Complete.

In the next 12 months (2023-2024) we will:

Number.	Continuous improvement action.	Timescale.
КРО1.	With the average time to grant a warrant creeping up during 2020-2021 (which we have attributed to enforced disruption to service delivery as a result of Covid-19 pandemic, and demise of the current HEEPS: ABS grant scheme, where warrants were fast-tracked through the assessment process) we will monitor performance against KPO1(a) and make any necessary adjustments, where the increase can be linked to our assessment procedures.	31/03/2024.
KPO2.	While there is currently no national target set in relation to KPO2 we will seek to realise our local target of 80% CCNPs fully achieved by the relevant person and the verifier. We will assist with any review of KPO2 to ensure that proposed targets and procedures are practical and seen to enhance the reasonable inquiry process.	31/03/2024.
КРОЗ.	Continued support for the National Customer Charter to include quarterly updates and prominent posting on the local authority verifier website.	31/03/2024.

KPO4.	Having consistently exceeded the target for overall average satisfaction rating for the national customer survey, we will continue to work with our customers to maintain a high level of customer satisfaction.	31/03/2024.
KPO5.	Being a small local authority with limited income it has proved difficult to achieve the performance target in relation to KPO 5.1. Building Standards verification fee income to cover indicative verification service costs (staff costs plus 30%). The purpose of this target is to ensure sufficient funding to be able to reinvest in the verification service. Reinvestment in the service has not been prevented, with any necessary funding available from other sources within the council. We will continue to review the financial position and seek to maximise fee income wherever possible.	31/03/2024.
KPO6.	Performance targets in relation to KPO6 have been achieved since the introduction of the Assistant Technician post in 2019. With that post secured as a permanent position from 01 April 2021 we will now investigate regular back-scanning of non-current records to meet our obligation in relation to Part 1 and Part 2 of the Building Standards Register.	31/03/2024.
KPO7.	We will continue our support for the annual performance report and ensure quarterly updates are published in a prominent position on our website.	31/03/2024.
Workforce Strategy.	The Workforce Strategy for the Building Standards Verification Service was launched by Scottish Ministers in October 2020, the strategy includes a Competency Assessment System (CAS) for building standards staff. Working with staff we will ensure a CAS Toolkit is completed for each member of the Building Standards Team to identify any perceived skills gaps and how those skills gaps may be filled.	31/03/2024.

In the previous 12 months (2022-2023) we worked with:

- Scottish Building Standards Division on all matters relating to Building Standards. With emphasis on the introduction of a Workforce Strategy for the Building Standards Verification Service, the Building Standards Futures programme, delivery of the 2020 Technical handbooks, and mid-term verification engagement meeting.
- Scottish Building Standards Division on Covid-19 related matters including regular business continuity and temporary healthcare building returns.

- Local Authority Building Standards Scotland on all matters relating to the retention and provision of local authority Building Standards verification services across Scotland. Providing the technical representative for the Highlands and Islands Consortium Group in relation to LABSS Technical Working Group.
- Colleagues from the Highlands and Islands Consortium Group on technical and procedural matters ensuring a consistent approach to the delivery of building standards.
- eDevelopment.scot on issues relating to the ongoing delivery and future development of eBuilding Standards.

In the next 12 months (2023-2024) we will:

Continue to engage with our partner and stakeholder groups to ensure we provide a consistent approach to the delivery of building standards services across the Orkney Islands verification area.

7. Building Standards - Additional Data

Verifiers provide returns to Scottish Government on their verification performance and workload. The performance data relates to the building standards verification performance framework and the workload data relates to the numbers of Building Warrant applications, Completion Certificates, fees, costs, certificates (certification, energy performance, sustainability), enforcement cases.

Activity.	2022-23.	2023-24 Q1.	2023-24 Q2.	2023-24 Q3.	2023-24 Q4
Building Warrants and amendment to Building Warrant.	322 Applications. 287 Decisions.	77 Applications. 90 Decisions.	77 Applications. 86 Decisions.	78 Applications. 66 Decisions.	87 Applications. 57 Decisions.
Completion Certificates.	261 Submissions. 238 Decisions.	85 Submissions. 79 Decisions.	56 Submissions. 52 Decisions.	61 Submissions. 61 Decisions.	46 Submissions. 46 Decisions.
Certification.	 15 Certificates of design submitted. 25 Certificates of construction submitted. 	 9 Certificates of design submitted. 15 Certificates of construction submitted. 	4 Certificates of design submitted. 11 Certificates of construction submitted.	3 Certificatesof designsubmitted.3 Certificatesofconstructionsubmitted.	2 Certificates of design submitted.1 Certificates of construction submitted.

Activity for 2023-2024

Energy Performance Certificates (EPCs).	57 Copy certificates received (domestic). 1 Copy certificates received (non- domestic).	57 Copy certificates received (domestic). 1 Copy certificates received (non- domestic).	7 Copy certificates received (domestic). 0 Copy certificates received (non- domestic).	13 Copy certificates received (domestic). 0 Copy certificates received (non- domestic).	5 Copy certificates received (domestic). 0 Copy certificates received (non- domestic).
Statements of Sustainability.	53 Copy certificates received (domestic). 1 Copy certificates received (non- domestic).	24 Copy certificates received (domestic). 0 Copy certificates received (non- domestic).	9 Copy certificates received (domestic). 0 Copy certificates received (non- domestic).	7 Copy certificates received (domestic). 0 Copy certificates received (non- domestic).	6 Copy certificates received (domestic). 0 Copy certificates received (non- domestic).
Fire Safety	0 Fire Safety	0 Fire Safety	0 Fire Safety	0 Fire Safety	0 Fire Safety
Design	Design	Design	Design	Design	Design
Summaries.	Summaries.	Summaries.	Summaries.	Summaries.	Summaries.
Enforcement.	0 Notice	0 Notice	1 Notice	0 Notice	0 Notice
	served under	served under	served under	served under	served under
	sections 25	sections 25	sections 25	sections 25	sections 25
	to 30.	to 30.	to 30.	to 30.	to 30.
	0 Cases	0 Cases	0 Cases	0 Cases	0 Cases
	referred to	referred to	referred to	referred to	referred to
	procurator	procurator	procurator	procurator	procurator
	fiscal.	fiscal.	fiscal.	fiscal.	fiscal.
	0 Cases	0 Cases	0 Cases	0 Cases	0 Cases
	where LA	where LA	where LA	where LA	where LA
	(Local	(Local	(Local	(Local	(Local
	Authority)	Authority)	Authority)	Authority)	Authority)
	has	has	has	has	has
	undertaken	undertaken	undertaken	undertaken	undertaken
	work.	work.	work.	work.	work.

eBuilding Standards

The eBuilding Standards service was launched on 24 August 2016, which enabled the electronic submission of applications for Building Warrants and other related forms, such as Completion Certificates.

Between 1 January 2024 and 31 March 2024 – 77 Building Warrant or Amendment to Building Warrants, 5 Completion Certificates, 1 Notice Regarding Start of Work, 5 Extension of Validity, and 22 additional supporting document submissions were received via the eBuildingStandards portal.

Scottish Building Standards Award 2019

At the Local Authority Building Standards Scotland (LABSS) AGM held at Peebles Hydro 17th May 2019, Orkney Islands Council were successful in the Building Standards Division (BSD) National Building Standards Performance Excellence (Small Verifier) category.

The BSD awards for 2018-2019 are made against the following performance indicators.

- Percentage of first reports issued within 20 days.
- Percentage of warrants issued within 10 days from receipt of all satisfactory information.
- Improved customer survey rating.
- Timely Key Performance Outcome Data reporting.